Documentation of my work during the Projektpraktikum

Furkan Cetin

Heidelberg University

cetin@physi.uni-heidelberg.de

10. Oktober 2023

Overview

- Initial attempts to work with the MC simulations
 - B decay
 - D decay
- first 2d hists and looking for parameter dependencies
 - B decay
 - D decay
- 3 Working with the MC data
 - $B^0 \rightarrow K^{*0} e^+ e^-$
 - $D^{*0} \rightarrow D^0 e^+ e^-$
 - B decay rework
 - Upstream and Downstream
 - D decay rework

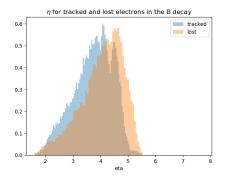
build software stack

B decay D decay

initial attempts to understand MC sims

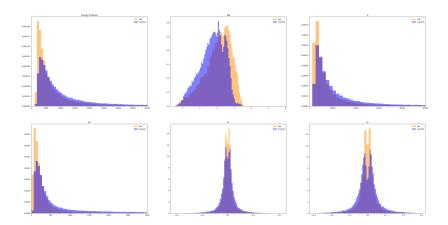
Working with MC simulations of the two decays: $B^0 \to K^{*0}e^+e^$ and $D^{*0} \to D^0e^+e^-$. Main focus on e^{\pm} particles, especially the differences between those that are found and lost. Initial attempt to understand the data:

- plotted energy, η, p, p_T, tx (x slope), and ty (y slope)
- plotted tracking station hits to get an overview of what the data means



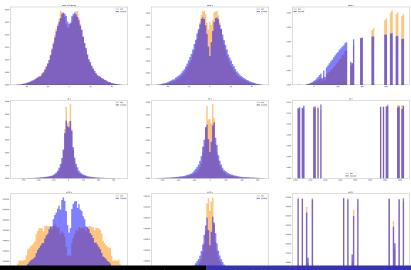
B decay D decay

Particle Properties



B decay D decay

Tracker hits



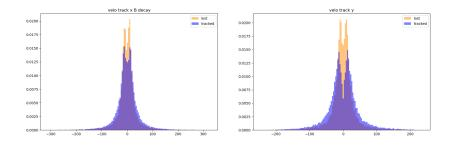
Furkan Cetin

Projektpraktikum

initial attempts to work with the MC simulations

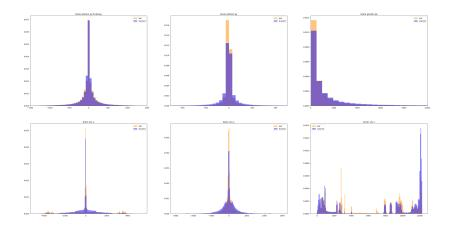
hists and looking for parameter dependencies Working with the MC data build software stack B decay D decay

velo tracks



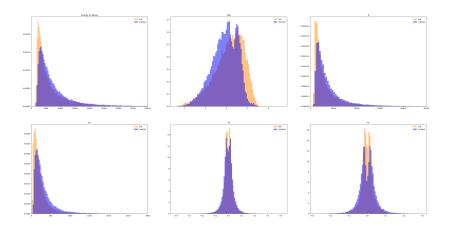
B decay D decay

Brem photons



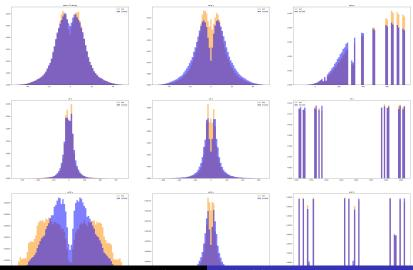
B decay D decay

Particle Properties



B decay D decay

Tracker hits



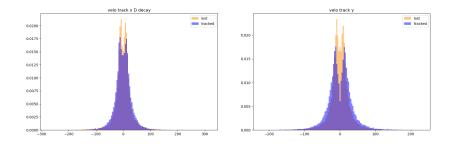
Furkan Cetin

Projektpraktikum

initial attempts to work with the MC simulations

hists and looking for parameter dependencies Working with the MC data build software stack B decay D decay

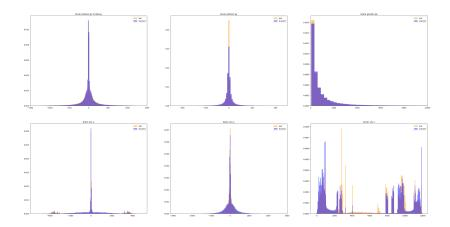
velo tracks



initial attempts to work with the MC simulations

B decay D decay

Brem photons



B decay D decay


motivation

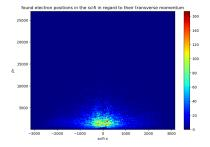
- For the B decay, we only look at e[±] with E > 5GeV, and for the D decay only E < 5GeV
- tried to plot some 2d histograms from the root files to look for connections between system parameters
- took a look at energyloss due to bremsstrahlung
- fitted first trajectories to singular particles

B decay D decay

electron pos in scifi

Noticed that lost electrons hit the scifi in much broader spread than found particles. Took a look at the relation of the x pos of the particles in the scifi and their transverse momentum

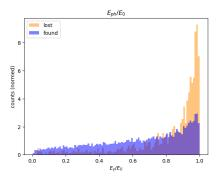




B decay D decay

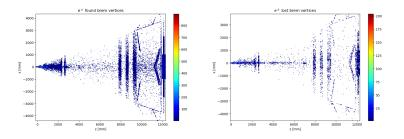
E_{ph}/E_0

we can clearly see that lost electrons are responsible for higher energy photons.



B decay D decay


Brem Vertices xz-plane



vertices of lost e photons are more densely concentrated around the beampipe, especially in the z range of the magnet found: vertices are densely located @ or around the detectors, while there are no real clusters in the z range of the magnet

B decay D decay

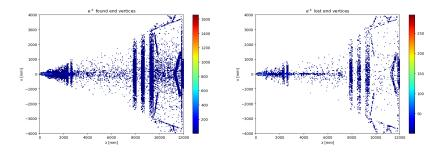
tracks from brem vertices



we can see that of the lost brem vertices, many trajectory fits seem illogical and not plausible found: most seem like reasonable tracks

B decay D decay

end vertices xz-plane



vertices of lost e photons are more densely concentrated around the beampipe, especially in the z range of the magnet found: vertices are densely located @ or around the detectors, while there are no clusters in the z range of the magnet

B decay D decay

tracks from detector hits

electrons and photons will be stopped by the ECAL which serves to measure the particles energy

B:

the trajectories between the velo and tt should be linear, which cannot be plotted accurately using a single fit.

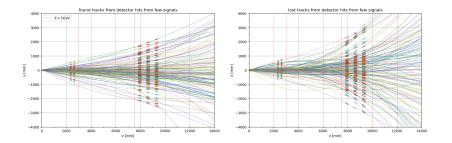
lost tracks diverge more severely.

most higher energy particles maintain a trajectory closer to the beamdirection ie a larger pseudorapidity, and show less bending in their trajectory, especially upstream.

found: higher energy: very compact trajectory, less bending wrt lower energy particles

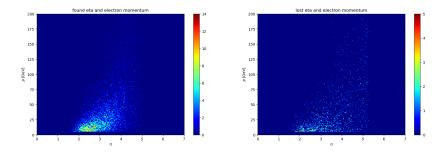
B decay D decay

tracks from detector hits



B decay D decay

eta and momentum connection



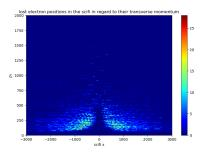
particles with lower momentum appear to have lower rapidity as well, ie a larger angle to the beam axis.

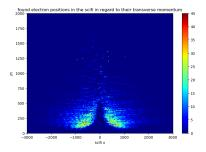
B decay D decay

electron pos in scifi

heatmaps look fairly similar. lost e are more densely located between $x \in [1000,2000]$. found e between $x \in [200,1500]$. we can see a near empty space around the x origin in both. lost seem

to have less pt.

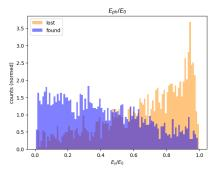




B decay **D decay**

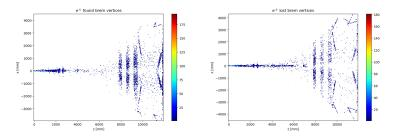
E_{ph}/E_0

still able to see a trend that most electrons that give up all of their energy to photons are lost e. but nowhere near as extreme as for the B decay. both energies are much smaller than in the B decay. otherwise similar pattern.



B decay D decay

Brem Vertices xz-plane

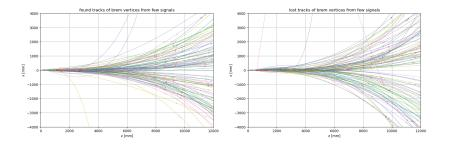


lost brem vertices: we can very clearly see the concentration of vertices @ the beampipe

both: less statistics in general, can still make out the tracking stations but not as well as in the B decay

B decay D decay

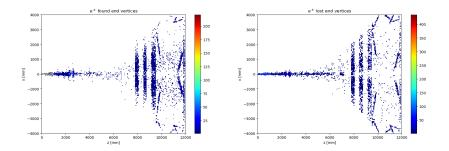
tracks from brem vertices



both: many tracks arent good fits and are unusable

B decay D decay

end vertices xz-plane



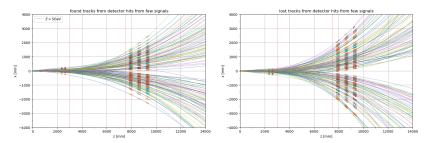
lost: densely located @ the beampipe. both: almost cant make out the velo or ut

B decay D decay

tracks from detector hits

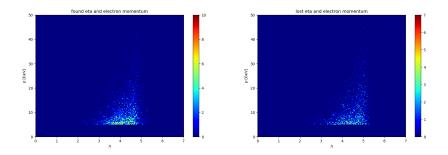
E<10GeV: almost all diverge from the x origin (almost no hit for x<1500)

E>10GeV: much more densely clustered. however still a noticeable empty space around the x origin



B decay D decay

eta and momentum connection



both: clustered between $3 < \eta < 5$ and 0 GeV. it seems that most particles had a higher rapidity

 $B^0 \rightarrow K^{*0}e^+e^ D^{*0} \rightarrow D^0e^+e^-$ B decay rework D decay rework

Tasks

Only select electrons from the B decay with p > 5GeV. Note the differences between lost and found.

- do we find the electrons that do not engage in bremsstrahlung with a high efficiency?
- how much energy relative to the initial energy do electrons lose through bremsstrahlung, and does that effect our finding the e[±]?
- are there differences in the shape of the partial trajectory in the SciFi? (can be determined by comparing the fit parameters cf Andre Thesis)
- does z_{mag} (parameter of the optical model) deviate significantly for e[±]?

 $B^0 \rightarrow K^{*0}e^+e^ D^{*0} \rightarrow D^0e^+e^-$ B decay rework D decay rework

Tasks

Then do the same for the D decay for e^{\pm} with E < 5GeV, and ascertain how many electrons share a velo track. Determine how many electrons from Photon Conversions (PairProd) share a velo track. The K^* decays further into a K and π . Take a look at the respective values for the K and π , and compare them to the electron. The efficiencies for K and π are very well.

- B decay: $\Delta m \sim 4.39$ GeV
- D decay: $\Delta m \sim 0.14 \text{GeV}$

 $B^{0} \rightarrow K^{*0}e^{+}e^{-}$ $D^{*0} \rightarrow D^{0}e^{+}e^{-}$ B decay rework
D decay rework

e[±] with no bremsstrahlung

The general efficiency with which we find e^{\pm} (E > 5GeV) is $\epsilon = 0.8607$, which can be calculated via

$$\epsilon = \frac{N_{\text{found}}}{N_{\text{gen.}}}$$

The efficiency for e^{\pm} with no bremsstrahlung is significantly higher with $\epsilon = 0.9688$, but this value has low statistics (< 100 particles). For Kaons and Pions (>5GeV) the efficiency is high $\epsilon = 0.9520$, for Kaons $\epsilon = 0.9629$, and for Pions $\epsilon = 0.9385$.

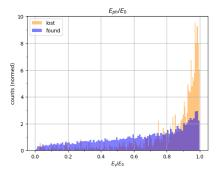
build software stack

$$B^{0} \rightarrow K^{*0}e^{+}e^{-}$$

 $D^{*0} \rightarrow D^{0}e^{+}e^{-}$
B decay rework
D decay rework

brem e[±] - energyloss

$$\begin{split} & \epsilon = 0.8603 \\ & \bar{q}_{\rm found} = 0.6475 \\ & \bar{q}_{\rm lost} = 0.8241 \\ & {\rm Lost} \ e^{\pm} \ {\rm lose} \ {\rm significantly} \\ & {\rm more} \ {\rm energy} \ {\rm than} \ {\rm found} \\ & {\rm particles}. \ {\rm Most} \ {\rm lost} \ e^{\pm} \ {\rm lose} \ {\rm more} \\ & {\rm than} \ 0.8 \ {\rm of} \ {\rm their} \ {\rm initial} \ {\rm energy}. \\ & {\rm But} \ {\rm in} \ {\rm both} \ {\rm distributions} \\ & {\rm we} \ {\rm can} \ {\rm observe} \ {\rm an} \ {\rm increase} \\ & {\rm in} \ {\rm density} \ {\rm for} \ E_{\gamma}/E_0 \ {\rm nearing} \ {\rm 1}. \end{split}$$

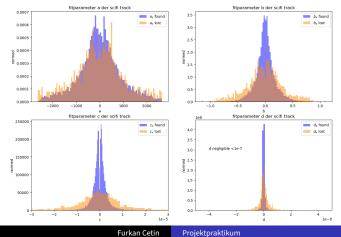


 $B^0 \rightarrow K^{*0}e^+e^ D^{*0} \rightarrow D^0e^+e^-$ B decay rework D decay rework

Fit tracks in the SciFi

Fit polynomial for the SciFi tracks ($z_{ref} = 8520 \text{ mm}$): SciFi_track = $a_x + b_x(z - z_{ref}) + c_x(z - z_{ref})^2 + d_x(z - z_{ref})^3$

build software stack



 $B^{0} \rightarrow K^{*0}e^{+}e^{-}$ $D^{*0} \rightarrow D^{0}e^{+}e^{-}$ B decay rework D decay rework

Fit tracks in the SciFi

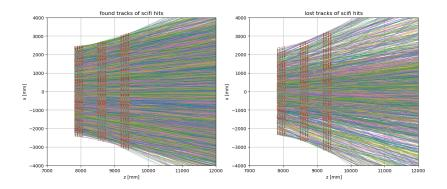
electrons: found: a = -0.6718, b = 0.001378, $c = 3.3127 \cdot 10^{-8}$, $d = -1.0331 \cdot 10^{-10}$. lost: a = -36.9876, b = -0.0157, $c = -8.2659 \cdot 10^{-7}$, $d = -1.5415 \cdot 10^{-11}$. Kaon and Pions: found: a = 1.3759, $b = 1.4867 \cdot 10^{-5}$, $c = 1.0612 \cdot 10^{-9}$, $d = 2.5243 \cdot 10^{-12}$. lost: a = 19.6555, b = -0.0007972, $c = -1.6114 \cdot 10^{-7}$, $d = 8.0749 \cdot 10^{-11}$.

build software stack

$$B^{0} \rightarrow K^{*0}e^{+}e^{-}$$

 $D^{*0} \rightarrow D^{0}e^{+}e^{-}$
B decay rework
D decay rework

all fitted tracks



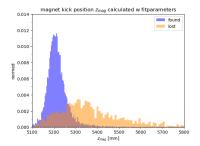
 $B^{0} \rightarrow K^{*0}e^{+}e^{-}$ $D^{*0} \rightarrow D^{0}e^{+}e^{-}$ B decay rework
D decay rework

studying z_{mag}

The optical centre of the magnet z_{mag} is defined as the intersection between the trajectory tangents before and after the magnet:

$$z_{\text{mag}} = \frac{x_v - t_x \cdot z_v - a_x + b_x \cdot z_{\text{ref}}}{b_x - t_x},$$

where x_v is the Velo x track, z_v the Velo z track, t_x the Velo x slope, a_x , and b_x fit parameters. There is a radical difference between the z_{mag} values for found and lost e^{\pm} . We see the peak for found e^{\pm} at values between 5150mm and 5300mm. There is however no such dense concentration for lost e^{\pm} , we see a weak peak at around 5300mm.



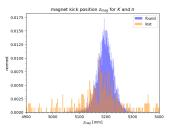
ing with the MC data build software stack

studying z_{mag}

electrons: found: $\bar{z}_{mag} = 5215.564$, lost: $\bar{z}_{mag} = 5450.4847$. Kaons and Pions: found: $\bar{z}_{mag} = 5196.312$, lost: $\bar{z}_{mag} = 5200.7103$.

the distribution for lost K and pi has a peak at around the same zmag value as found but its less compact and seems chaotic outside the range of the peak. the distribution for found particles appears compact around the peak.





build software stack

 $B^{0} \rightarrow K^{*0}e^{+}e^{-}$ $D^{*0} \rightarrow D^{0}e^{+}e^{-}$ B decay rework D decay rework

e[±] with no bremsstrahlung

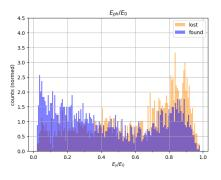
general $\epsilon(E < 5GeV) = 0.5759$ efficiency for e^{\pm} with no bremsstrahlung is higher with $\epsilon = 0.7961$, but nowhere near good, (sample size 350). Working with the MC data

build software stack

 $D^{*0} \rightarrow D^0 e^+ e^-$

brem e^{\pm} - energyloss

 $\epsilon = 0.5569$ $\bar{q}_{found} = 0.4422$ $\bar{q}_{\rm lost} = 0.5885$ almost no trend noticeable at all for found. for lost there is a slight peak at E_{γ}/E_0 1. lost electrons lose slightly more energy than found electrons. This is however nowhere near as extreme as for the B decay. This is a lower energy decay, so

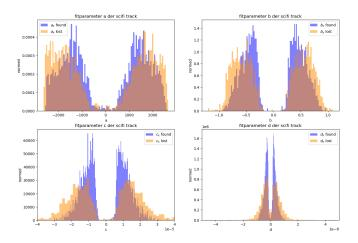


the electrons themselves are of lower energy.

build software stack

 $B^{0} \rightarrow K^{*0}e^{+}e^{-}$ $D^{*0} \rightarrow D^{0}e^{+}e^{-}$ B decay rework D decay rework

Fit tracks in the SciFi



 $B^0 \rightarrow K^{*0}e^+e^ D^{*0} \rightarrow D^0e^+e^-$ B decay rework D decay rework

Fit tracks in the SciFi

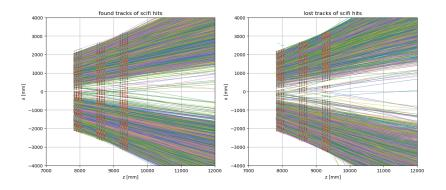
found: a = 18.0418, b = 0.005765, $c = 9.4803 \cdot 10^{-8}$, $d = -4.4520 \cdot 10^{-11}$. lost: a = -35.4837, b = -0.01038, $c = -6.2083 \cdot 10^{-7}$, $d = 9.5809 \cdot 10^{-11}$.

build software stack

build software stack

 $B^0 \rightarrow K^{*0}e^+e^ D^{*0} \rightarrow D^0e^+e^-$ B decay rework D decay rework

all fitted tracks



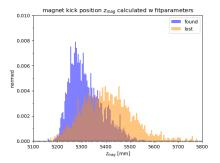
almost all tracks (found and lost) diverge from the beam axis

build software stack

 $B^{0} \rightarrow K^{*0}e^{+}e^{-}$ $D^{*0} \rightarrow D^{0}e^{+}e^{-}$ B decay rework
D decay rework

studying z_{mag}

There is a difference between the z_{mag} values for found and lost e^{\pm} . For found, we see a peak between 5250mm and 5350mm. For lost we notice a peak of a much broader distribution between 5350mm and 5450mm. Its less pronounced. Further there are significant outliers for lost particles that are outside the observed range. found: $z_{mag} = 5318.4527$, lost: $z_{mag} = 5425.1374$.



build software stack

 $D^{*0} \rightarrow D^{0}e^{+}e^{-}$ B decay rework D decay rework

e^{\pm} pairs that share a velo track

Looking for electron pairs that share a velo track, we could

find one such pair when looking through both, lost and found. e^{\pm} that

share a track w.r.t. all selected decay electrons: 0.0445%.

We also

took a look at e^{\pm} with the same

velo_track_idx regardless

of the event_count , which does not work, tho.

tevents w/ shared track electrons from found and lost: 1 event_count: [2822, 2822] relo idx: [146, 146] ncp_index: [5806, 5829]	
relo x: [-75.1, -75.1] relo y: [5.88, 5.88]	
relo tx: [-0.0908, -0.0908]	
relo ty: [0.00703, 0.00703]	
#velo_track_idx in all events: 217	
velo idx: [0, 0, 0]	
mcp_index: [1066, 1251, 666]	
event_count: [5735, 7049, 7378]	
velo x: [-2.21, 9.45, -18.5]	
velo y: [-21.6, -33.4, 17.4]	
velo tx: [-0.0022, 0.0153, -0.0224] velo ty: [-0.0263, -0.0469, 0.0212]	

build software stack

 $B^0 \rightarrow K^{*0}e^+e^ D^{*0} \rightarrow D^0e^+e^-$ B decay rework D decay rework

e^{\pm} pairs that share a velo track

Looked for e^{\pm} pairs in found and lost with no momentum constraints and found 35 events, ie 70 electrons that shared a track.

#events w/ shared track electrons from found and lost: 35 event_count: [359, 359] velo idx: [25, 25] mcp_index: [2926, 2936]

velo x: [5.89, 5.89] velo y: [9.81, 9.81]

velo tx: [0.00824, 0.00824] velo ty: [0.0135, 0.0135] percentage of e with shared tracks: 0.7488

 $D^{*0} \rightarrow D^{0}e^{+}e^{-}$ B decay rework D decay rework

e[±] pairs from Photon Conversions that share a velo track

build software stack

Also looked at electron pairs from Photon Conversion that shared a velo track. Found 951 events with e^{\pm} pairs with shared velo tracks. e^{\pm} that share a velo track w.r.t. all electrons from Photon Conversions: 5.59%.

#eventa w/ shared track electrons from Photon Conversions: 951
shared_idx: 0
event_count: [11, 11]
velo ids: [27, 27]
mcp_index: [1211, 1215]
velo x: [-20.4, -20.4]
velo y: [-24.4, -24.4]
velo tx: [-0.0234, -0.0234]
velo ty: [-0.028, -0.028]

 $B^{0} \rightarrow K^{*0}e^{+}e^{-}$ $D^{*0} \rightarrow D^{0}e^{+}e^{-}$ **B decay rework** D decay rework

calculate uncertainties for efficiencies

The uncertainty for the efficiency ϵ is calculated as follows:

$$\delta \epsilon = \frac{1}{N} \cdot \sqrt{k \left(1 - \frac{k}{N}\right)}.$$

The number of events passing the cut k, number of all events N. Also: made a cut st all vertices @ z > 9500mm are disregarded, since thats where the ECAL is located, and the electrons lose their energy there anyway.

 $D^{*0} \rightarrow D^0 e^+ e^-$ B decay rework D decay rework

select cutoff energy for brem photons

build software stack

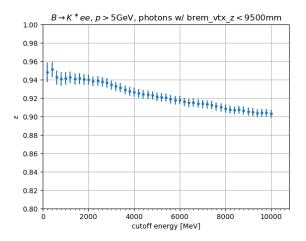
We selected a cutoff energy for the sum of the brem photons of each e^{\pm} , st all electrons with photons of total energy below 350MeV are considered to be nobrem electrons. The efficiency of the electrons with no bremsstrahlung is 0.9481 ± 0.0084 , and of those that emit bremsstrahlung photons that are relevant is 0.8545 + 0.0036.

cutoff = 100 MeV, sample size: 322 eff = 0.9379 +/- 0.0135 cutoff = 200 MeV. sample size: 481 eff = 0.948 + - 0.0101cutoff = 300 MeV. sample size: 627 eff = 0.949 + - 0.0088cutoff = 400 MeV, sample size: 739 eff = 0.9513 + -0.0079cutoff = 500 MeV, sample size: 860 eff = 0.9477 +/- 0.0076 cutoff = 600 MeV, sample size: 973 eff = 0.9424 + 0.0075cutoff = 700 MeV. sample size: 1106 eff = 0.9412 +/- 0.0071 cutoff = 800 MeV, sample size: 1188 eff = 0.9411 +/- 0.0068 cutoff = 900 MeV, sample size: 1288 eff = 0.9387 +/- 0.0067 cutoff = 1000 MeV, sample size: 1387 eff = 0.9416 +/- 0.0063

cutoff energy = 350MeV, sample size: 693 eff = 0.9481 + 0.0084

 $B^0 \rightarrow K^{*0}e^+e^ D^{*0} \rightarrow D^0e^+e^-$ B decay rework D decay rework

eff wrt cutoff energy

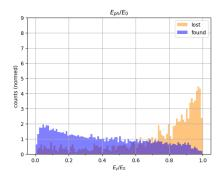


 $B^{0} \rightarrow K^{*0}e^{+}e^{-}$ $D^{*0} \rightarrow D^{0}e^{+}e^{-}$ **B decay rework** D decay rework

energyloss due to bremphotons

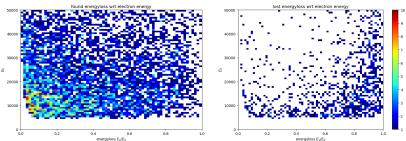
mean energyloss relative to initial energy: found: 0.4046, lost: 0.7245.

build software stack



 $B^{0} \rightarrow K^{*0}e^{+}e^{-}$ $D^{*0} \rightarrow D^{0}e^{+}e^{-}$ B decay rework D decay rework

energyloss wrt electron energy



 e^{\pm} from $B \rightarrow K^{*}$ ee, p > 5GeV, only photons w/ brem_vtx_z < 9500mm

Then i looked at Up and Downstream vertices separately.

build software stack

ing with the MC data B build software stack D

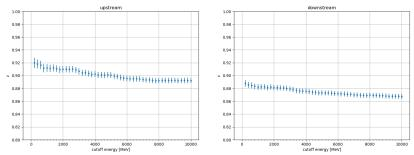
 $B^0 \rightarrow K^{*0}e^+e^ D^{*0} \rightarrow D^0e^+e^-$ **B decay rework** D decay rework

split into upstream and downstream vertices ($z \approx 5000$ mm)

applied a cut st all vertices (@z > 9500mm are disregarded since thats where the ECAL is, where the electrons lose all their energy anyway. then i looked at upstream and downstream photon conversions separately to determine where the electrons lose their energy. electrons that lose most of their energy downstream should in theory be easier to find than upstream. we used a cutoff energy of 350MeV

 $D^{*0} \rightarrow D^0 e^+ e^-$ B decay rework

eff nobrem



 e^{\pm} from $B \rightarrow K^{*} ee, p > 5 \text{GeV}$, nobrem electrons

build software stack

build software stack

 $B^{0} \rightarrow K^{*0}e^{+}e^{-}$ $D^{*0} \rightarrow D^{0}e^{+}e^{-}$ **B decay rework** D decay rework

eff brem

upstream $e = 0.851 \pm 0.004$, downstream $e = 0.836 \pm 0.005$

upstream:

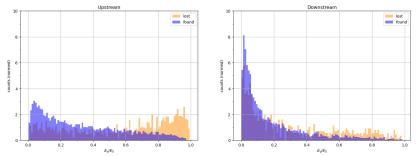
mean energyloss relative to initial energy (found): 0.33078325542598164 mean energyloss relative to initial energy (lost): 0.5708618852236069 downstream:

mean energyloss relative to initial energy (found): 0.19104090843883118 mean energyloss relative to initial energy (lost): 0.3051594568487781

$$B^{0} \rightarrow K^{*0}e^{+}e^{-}$$

 $D^{*0} \rightarrow D^{0}e^{+}e^{-}$
B decay rework
D decay rework

E_{γ}/E_0 updown

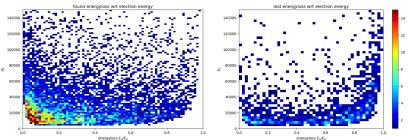


 $B \rightarrow K^{*} ee, p > 5 GeV$, photons w/ brem_vtx_z < 9500mm

build software stack

 $B^{0} \rightarrow K^{*0}e^{+}e^{-}$ $D^{*0} \rightarrow D^{0}e^{+}e^{-}$ B decay rework D decay rework

energyloss wrt *E*₀ upstream

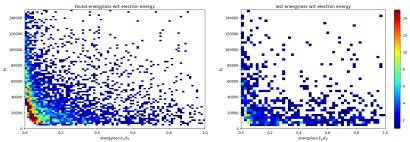


 $B \rightarrow K^{*}ee, p > 5$ GeV, Upstream photons w/ brem_vtx_z < 9500mm

build software stack

 $B^0 \rightarrow K^{*0}e^+e^ D^{*0} \rightarrow D^0e^+e^-$ **B decay rework** D decay rework

energyloss wrt *E*₀ downstream

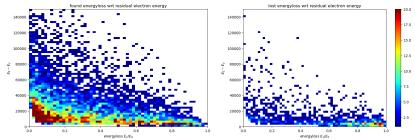


$B \rightarrow K^{*} ee$, p > 5 GeV, Downstream photons w/ brem_vtx_z < 9500mm

build software stack

 $D^{*0} \rightarrow D^0 e^+ e^-$ B decay rework

energyloss wrt $E_0 - E_{\gamma}$ upstream




e $^{\pm}$ from B \rightarrow K * ee, p > 5GeV, Upstream photons w/ brem_vtx_z < 9500mm

 $D^{*0} \rightarrow D^0 e^+ e^-$ B decay rework D decay rework

energyloss wrt $E_0 - E_{\gamma}$ downstream

build software stack



 e^{\pm} from $B \rightarrow K^{*} ee$, p > 5GeV, Downstream photons w/ brem_vtx_z < 9500mm

build software stack

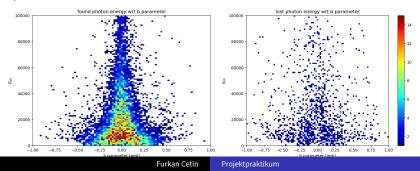
 $B^{0} \rightarrow K^{*0}e^{+}e^{-}$ $D^{*0} \rightarrow D^{0}e^{+}e^{-}$ B decay rework D decay rework

build software stack

 $B^{0} \rightarrow K^{*0}e^{+}e^{-}$ $D^{*0} \rightarrow D^{0}e^{+}e^{-}$ B decay rework
D decay rework

b parameter

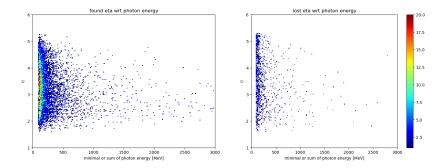
tried to find the reason why the b parameter distribution in the scifi track-fit was broader for lost particles. i could not determine a singular cause, but i looked at the photon energies wrt b, at the vertex types of the photons, and excluded the reason that the particles may have entered the magnet at a skewed angle (η -dependency).



build software stack

 $B^0 \rightarrow K^{*0}e^+e^ D^{*0} \rightarrow D^0e^+e^-$ **B decay rework** D decay rework

η wrt photon energy



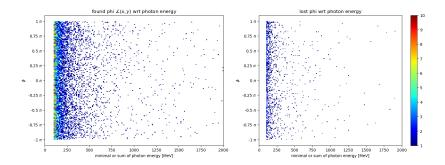
lost: perhaps slightly more hits at larger eta but not really significant

$$B^{0} \rightarrow K^{*0}e^{+}e^{-}$$

$$D^{*0} \rightarrow D^{0}e^{+}e^{-}$$

B decay rework

ϕ wrt photon energy



Cannot really make out any patterns that might explain lost and found differences. See no materialpeak.

 $B^{0} \rightarrow K^{*0}e^{+}e^{-}$ $D^{*0} \rightarrow D^{0}e^{+}e^{-}$ B decay rework
D decay rework

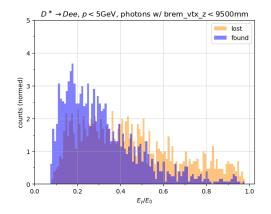
cut st ECAL does not interfere with results

We cut all brem vertices that originate @ z > 9500 and looked at the Energyloss again. We only look at electrons < 5GeV. we set a cutoff energy at 350MeV which results in an efficiency of $e = 0.7148 \pm 0.0113$, and a sample size of 1600, for the electrons that do not emit photons whose total energy exceeds the cutoff. For the bremsstrahlung electrons, we get $e = 0.4993 \pm 0.0093$. mean $\Delta E/E_0$ (found): 0.3135, mean $\Delta E/E_0$ (lost): 0.4443.

build software stack

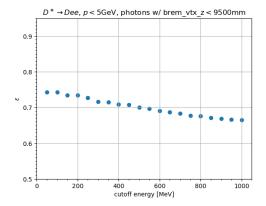
 $B^{0} \rightarrow K^{*0}e^{+}e^{-}$ $D^{*0} \rightarrow D^{0}e^{+}e^{-}$ B decay rework D decay rework

relative energyloss E_{γ}/E_0



 $B^0 \rightarrow K^{*0}e^+e^ D^{*0} \rightarrow D^0e^+e^-$ B decay rework D decay rework

efficiency wrt cutoff energy



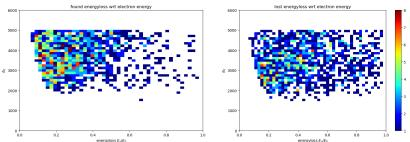
initial attempts to work with the MC simulations first 2d hists and looking for parameter dependencies

Working with the MC data

build software stack

 $B^{0} \rightarrow K^{*0}e^{+}e^{-}$ $D^{*0} \rightarrow D^{0}e^{+}e^{-}$ B decay rework D decay rework

energyloss wrt E_0 , for $e^{\pm} p < 5$ GeV

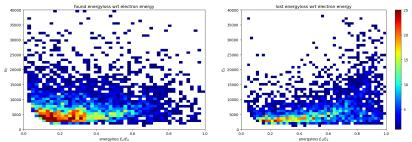


$D^* \rightarrow Dee, p < 5$ GeV, photons w/ brem_vtx_z < 9500mm

 $B^0 \rightarrow K^{*0}e^+e^ D^{*0} \rightarrow D^0e^+e^-$ B decay rework D decay rework

energyloss wrt E_0 , for e^{\pm} with no p cut

build software stack



 $D^* \rightarrow Dee, p < 5$ GeV, photons w/ brem_vtx_z < 9500mm

LHCb software stack

After building the LHCb software stack from a git repo, I loaded a repo to adjust the tracking of e^{\pm} .

Continues in Projektpraktikum Documentation 2.